The State of the Health of Women and Children in Arizona

Bureau of Women's and Children's Health March 2013





Just the Facts-2011 Births

Infants

- 85,190 Arizona resident births
- Preterm Rates
 - Rates have declined 13% since 2005.
 - 9.3 preterm births per 100 live births
- Low Birth Weight Rates
 - Rates remained steady last 10 years
 - Low birth weight (<2,500 grams): 7.1 per 100 live births
 - Very low birth weight (<1,500 grams): 1.1 per 100 live hirths







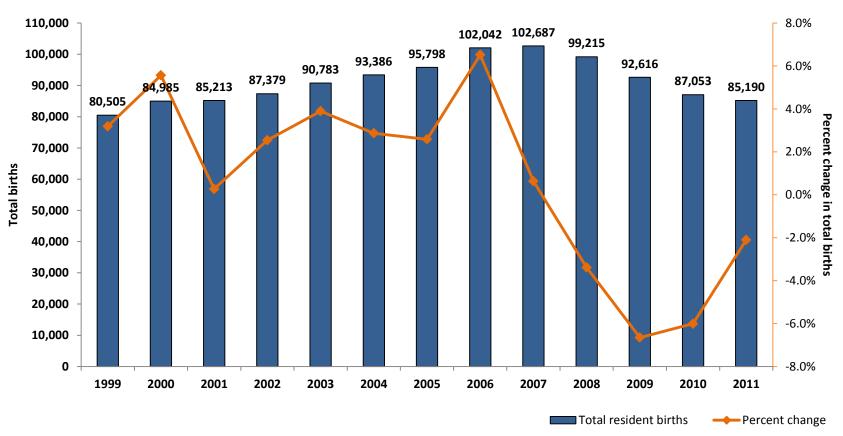


Just the Facts-2011 Births

- Teen births are decreasing
 - Teen birth rates declined 38% since 2006
- Teen birth Rates by age group
 - Among 15-19 years olds was 36.9 per 1,000 females
 - Among 15-17 was 18.4 per 1,000 females
 - Among 18-19 was 63.3 per 1,000 females

BIRTHS IN ARIZONA

Total Resident Births and Percent Change in Births by Year, Arizona, 1999-2011



Source: Arizona Vital Statistics, 1999-2011



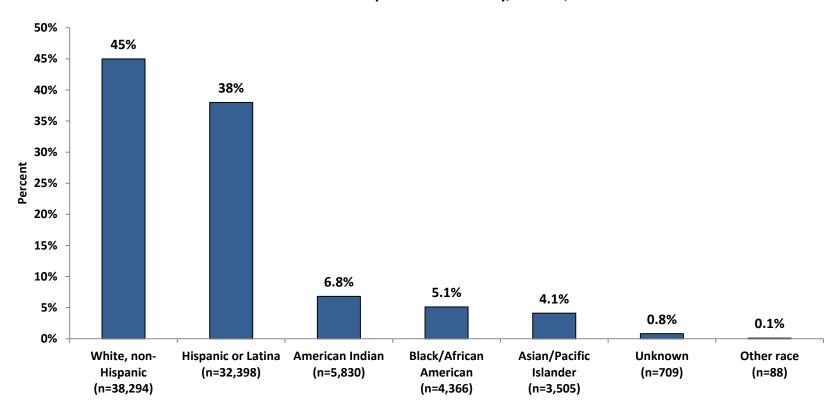






Births by Race and Ethnicity

Percent of Total Births by Race and Ethnicity, Arizona, 2011



Source: Arizona Vital Statistics, 2011



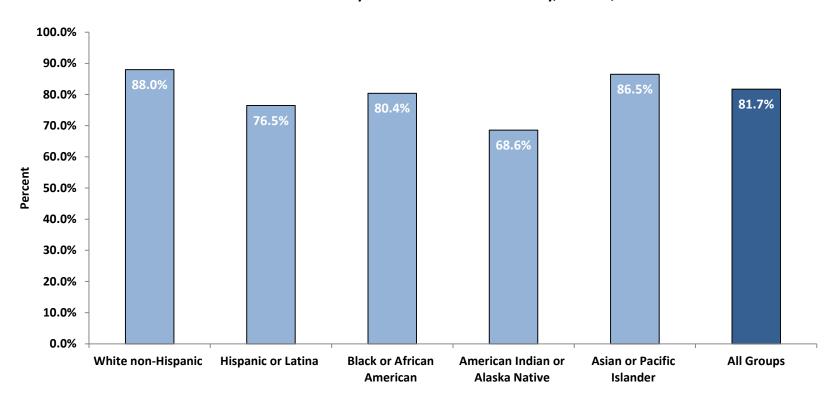






PRENATAL CARE (PNC)

First Trimester Prenatal Care by Mother's Race and Ethnicity, Arizona, 2011



Source: Arizona Vital Statistics, 2011



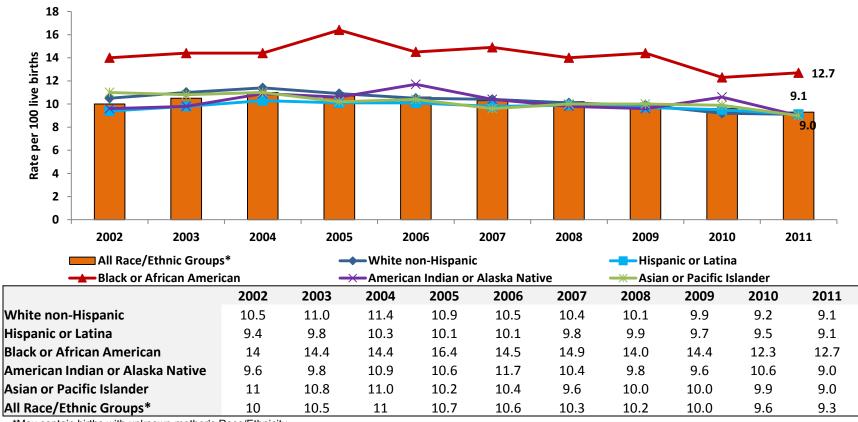






Preterm Births

Rate of Preterm Births (<37 weeks) by Race and Ethnicity, Arizona, 2002-2011



*May contain births with unknown mother's Race/Ethnicity

Source: Arizona Vital Statistics, 2002-2011





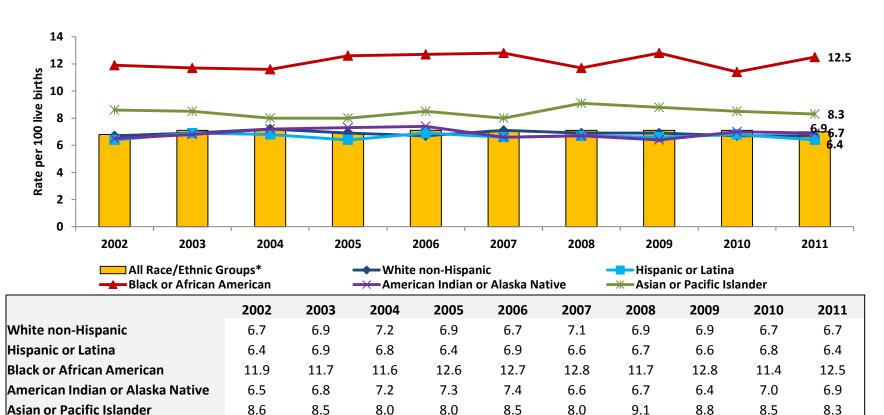


azdhs.gov



Low Birth Weight

Low Birthweight (< 2,500 grams)Rate by Race and Ethnicity, Arizona, 2002-2011



6.9

7.1

7.1

7.1

Source: Arizona Vital Statistics, 2002-2011

^{*}May contain births with unknown mother's Race/Ethnicity



All Race/Ethnic Groups*



7.1





7.1



7.0

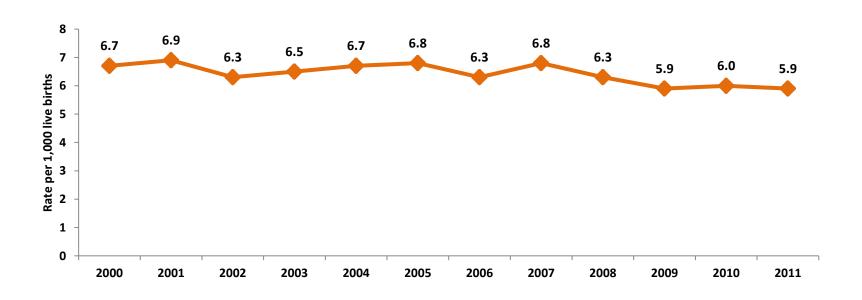
7.1

7.2

6.8

INFANT MORTALITY RATE (IMR)

Rate of Infant Mortality per 1,000 Live Births, Arizona, 2000-2011



Source: Arizona Vital Statistics, 2000-2011

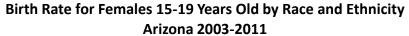


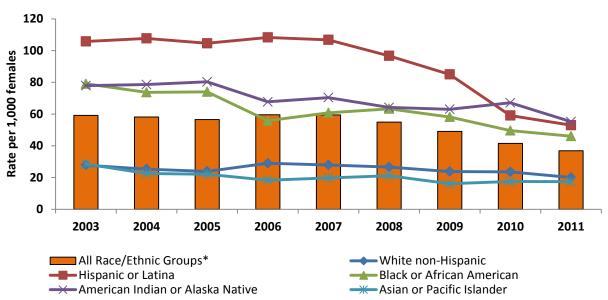






Trends in Teen Births by Race and Ethnicity





| | 2003 | 2004 | 2005 | 2006 | 2007 | 2008 | 2009 | 2010 | 2011 |
|-------------------------------------|-------|-------|-------|-------|-------|------|------|------|------|
| White non-Hispanic | 27.8 | 25.3 | 23.9 | 29 | 27.9 | 26.6 | 23.8 | 23.6 | 20.0 |
| Hispanic or Latina | 105.8 | 107.7 | 104.6 | 108.3 | 106.8 | 96.7 | 85 | 59.1 | 53.0 |
| Black or African American | 79.1 | 73.7 | 74 | 55.8 | 60.8 | 63.3 | 58.2 | 49.6 | 46.1 |
| American Indian or Alaska Native | 77.9 | 78.6 | 80.3 | 67.7 | 70.4 | 64.2 | 63 | 67.1 | 55.2 |
| Asian or Pacific Islander | 28.5 | 22.6 | 22.1 | 18.3 | 19.7 | 21.1 | 16.1 | 17.5 | 17.4 |
| All Race/Ethnic Groups* | 59.2 | 58.2 | 56.5 | 59.6 | 59.5 | 54.9 | 49.1 | 41.5 | 36.9 |











Just the Facts – Women's Health

- As of 2011, 2,569,091 women 15 years of age and older reside in Arizona
- Demographics from 2010 U.S. Census:
 - 23% have incomes less than 125% of the Federal Poverty Level
 - 35% of women older than 25 years had some college
 - 15% did not have a high school diploma or equivalency degree





Just the Facts – Women's Health

- Selected characteristics of Arizona women in 2011
 - 54% of Arizona women 18 years of age and older are overweight or obese
 - 17% of women 18 years of age and older were current smokers
 - 37% of women reported they had high cholesterol with the percentage increasing with age

Source: Behavioral Risk Factor Surveillance System, 2011









Just the Facts – Women's Health

- Study show that these health related indicators improve, as education and/or income increase.
 - Access to Healthcare
 - Chronic Diseases
 - Oral Health
 - Reproductive Health
 - Utilization of Preventative health services

- General health status
- Healthy Weight
- Nutrition
- Physical Activity
- Smoking









Vision Statement

Healthy Women...

Healthy Children...



Healthy Tomorrow...









Overarching Goals of BWCH

- Reduce mortality and morbidity in the MCH population
- Increase access to health care
- Eliminate health disparities



Bureau Structure & Program Areas

- Children's Health (home visiting, High Risk Perinatal Program, hearing screening, injury prevention grants, Medical Services Project), county prevention grants
- Women's Health (teen pregnancy prevention, domestic violence services, sexual violence prevention, preconception health, Health Start)
- Children with Special Health Care Needs (training & education of parents & providers, parent/family & youth involvement)

Bureau Structure & Program Areas

- Oral Health (dental sealants, fluoride mouth rinse, teledentristry)
- Injury Prevention (Safe Kids, Child Fatality Review, Maternal Mortality, Unexplained Infant Death Council, Emergency Medical Services for Children)
- Assessment & Evaluation (Title V Grant, program evaluation, data reports)
- Business & Finance (contracts, purchasing, personnel, equipment, budget)

Maternal and Child Health Services Block Grant









Title V Maternal & Child Health Block Grant

- State Plan for Maternal Child Health
- Annual Block Grant Application
 - 18 National performance measures
 - 7-10 State performance measures
 - Numerous health status indicators
- 5-year Needs Assessment







Bureau of Women's & Children's Health

Strategic Priorities 2010 - 2015





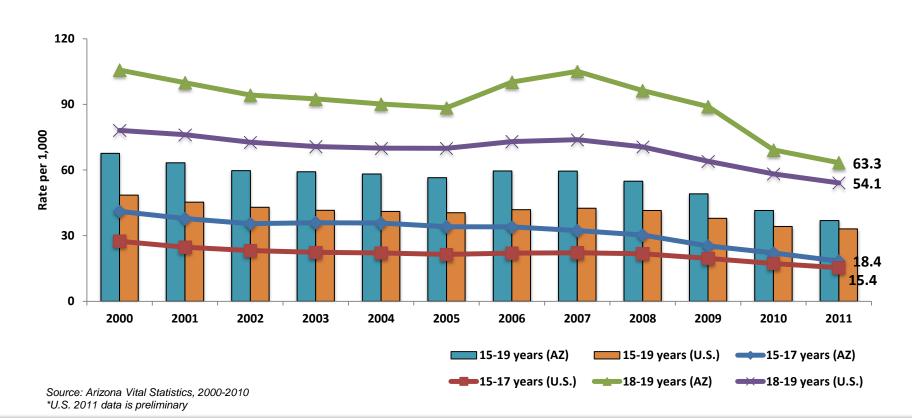
Priority 1: Reduce rate of teen pregnancy among youth less than 19 years old





Trends in Teen Births

Birth Rate to Females Age 15-19 Years, Arizona and U.S., 2000-2011





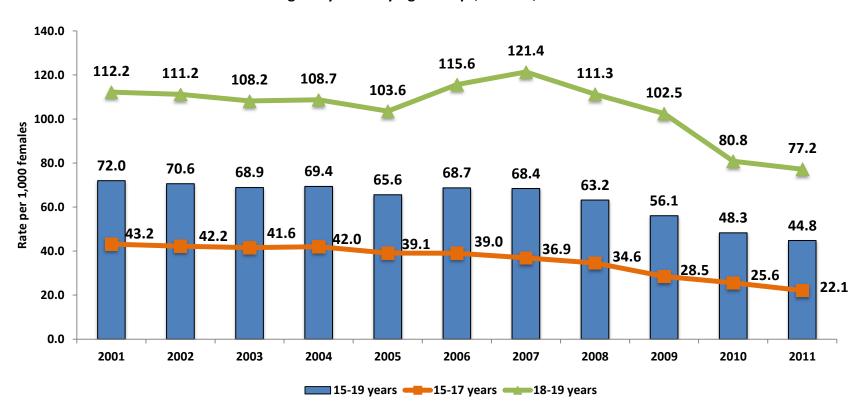






Trends in Teen Pregnancy

Teen Pregnancy Rates by Age Groups, Arizona, 2001-2011



Source: Arizona Vital Statistics, 2001-2010









Teen Pregnancy

- Lottery funds for county health departments and tribes to target high risk youth and continue Abstinence Education
- New federal funding for Abstinence and Personal Responsibility Education Program
- Over \$5 million per year total

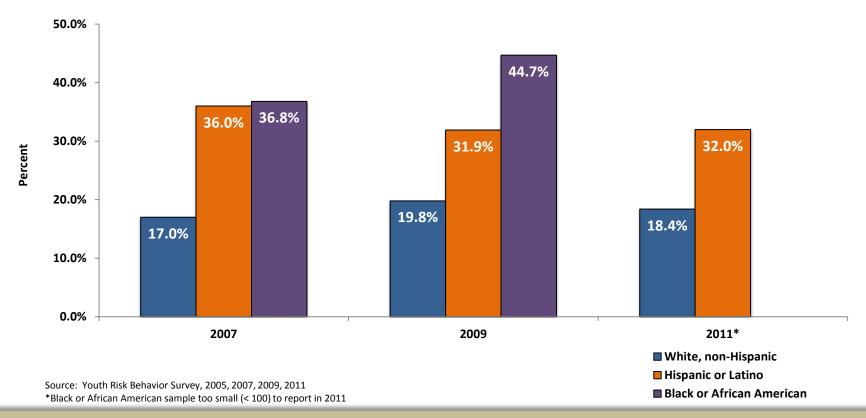
Priority 2:

Improve the percentage of children and families at a healthy weight



Youth Weight Status

Percent of Overweight and Obesity among High School Youth, Arizona, 2007/2009/2011







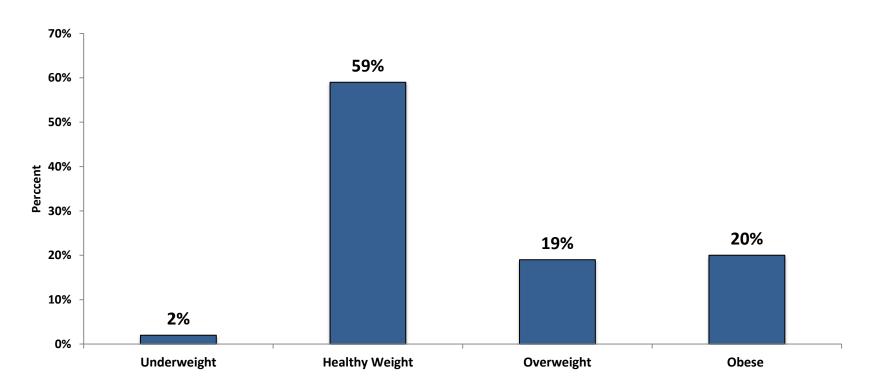






Arizona 3rd Graders Weight Status

Weight Status Among Third Graders, Arizona 2009-2010



Source: Arizona Healthy Bodies Healthy Smiles Survey, 2009-2010

^{*}Result shown are weighted estimates





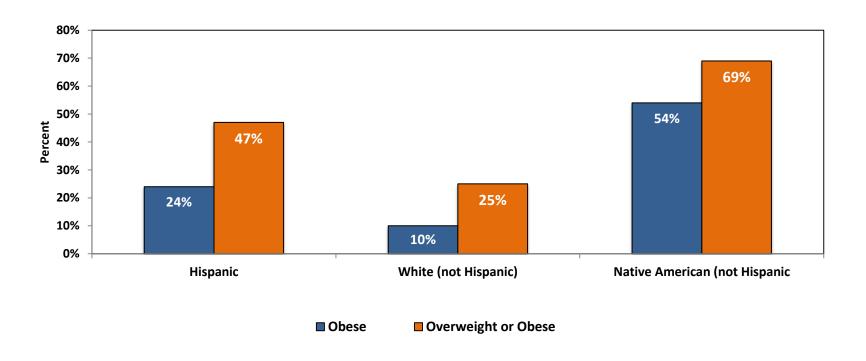






Arizona 3rd Graders Weight Status by Race and **Ethnicity**

Weight Status Among Third Graders by Race and Ethnicity, Arizona 2009-2010



Source: Arizona Healthy Bodies Healthy Smiles Survey, 2009-2010

*Result shown are weighted estimates









Healthy Weight



- Empower Program
- Grants to County Health Departments
- Healthy weight addressed in most BWCH programs





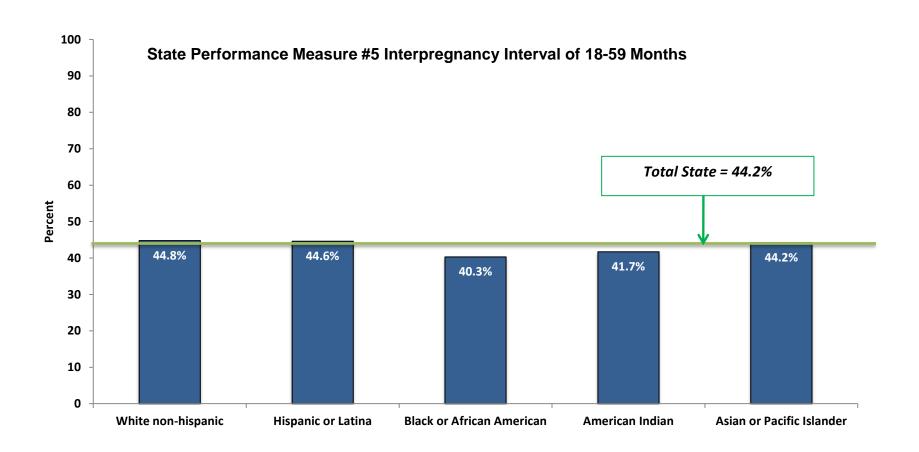


Priority 3: Improve the health of women prior to pregnancy





Interpregnacy Interval



Source: Arizona Birth Certificate, 2011









Preconception Health

- Arizona Preconception Health Plan & Taskforce
- Every Woman, Arizona
- CDC Preconception Health Consumer Workgroup
- Show Your Love campaign
- Title V grants to County Health Departments
- Technical assistance needed



Priority 4:

Reduce the rate of injuries, both intentional and unintentional



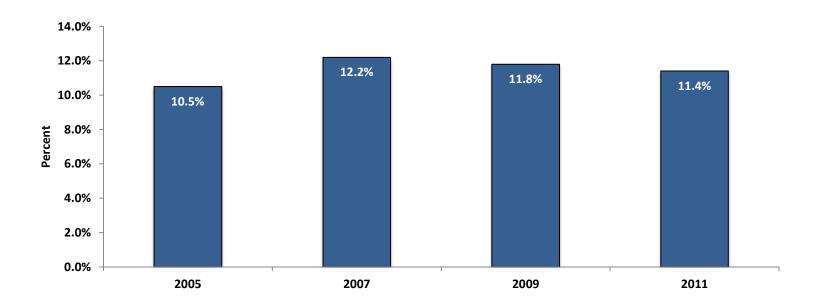






Physical Abuse in Youth

State Performance Measure #1 High School Students Reporting Physical Abuse by Boyfriend or **Girlfriend in Past Year**



Source: Youth Risk Behavior Survey, 2005, 2007, 2009, 2011



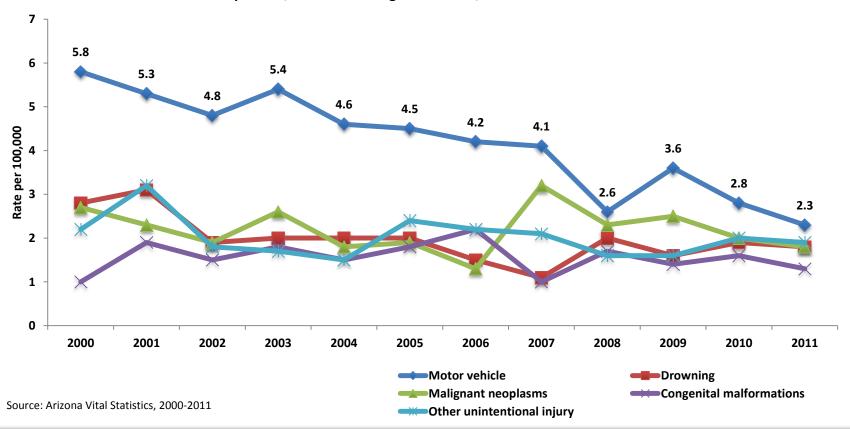






Mortality Rates

Mortality Rates for Leading Causes of Death per 100,000 Children Age 1-14 Years, Arizona 1999-2011









Injury and Violence Prevention

- CDC Core Injury Grant
- EMSC voluntary pediatric certification of emergency rooms
- Reducing sexual violence in alcohol-serving establishments
- Project Connect screening for domestic violence in family planning clinics
- New injury prevention staff to train home visitors

Priority 5:

Improve access to and quality of preventive health services for children











Preventive Health Services for Children

- Home Visiting Program (MIECHV)
- Interagency early childhood collaborations
- Coordinated school health
- Adolescent health services inventory
- Collaborations with immunizations, NBS, licensed midwives



Priority 6: Improve the oral health of Arizonans

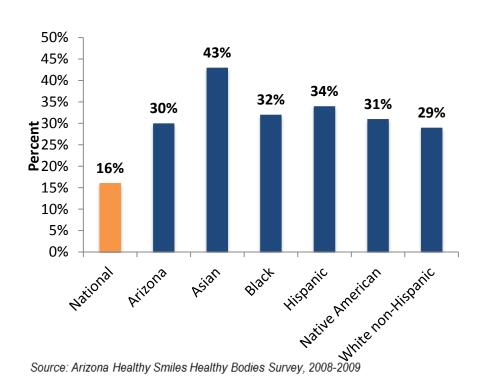


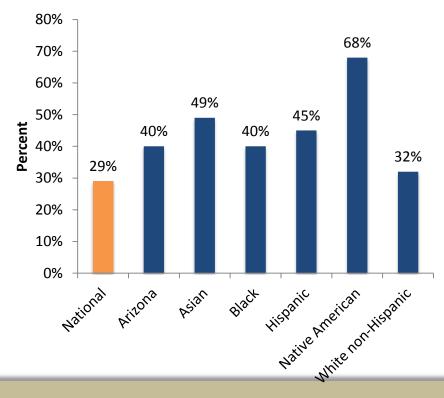


Untreated Tooth Decay

Children 2-4 Years Old with Untreated Tooth Decay by Race and Ethnicity, Arizona and U.S., 2008-2009

3rd Graders with Untreated Tooth Decay by Race and Ethnicity, Arizona and U.S., 2008-2009















Oral Health

- Developing enhanced dental teams through use of teledentistry
- Partnering with the IHS and ITCA to develop workforce strategies and disseminate oral health findings to tribal populations
- Developing regional oral health coalitions
- School-based Sealant Program screened 9,500 children
- 6,845 children received sealants







Priority 7: Improve the behavioral health of women and children



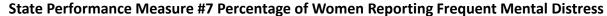


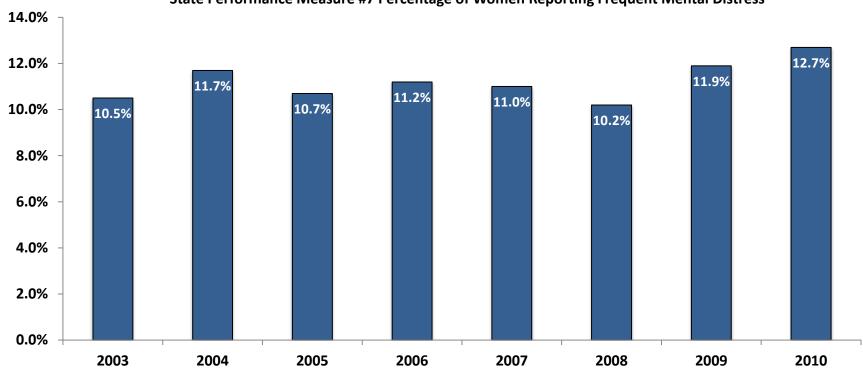






Mental Distress





Source: Arizona BRFSS, 2003-2010

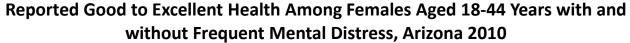


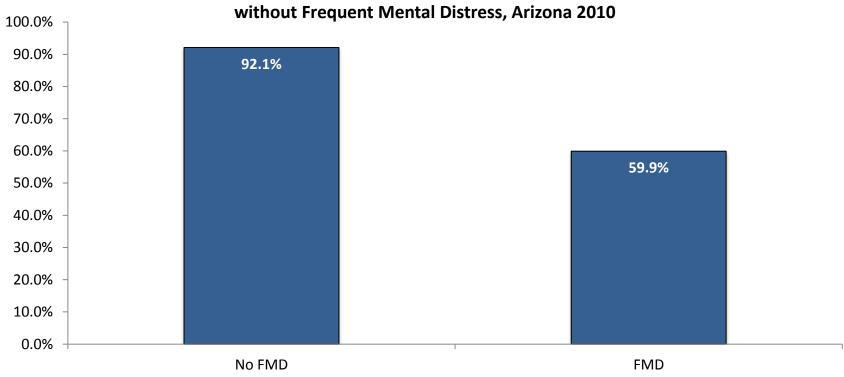






Health by Mental Distress Status





Source: Arizona BRFSS, 2010







Behavioral Health

- Perinatal depression screening & professional development in home visiting programs
- Fetal Alcohol Spectrum Disorders Screening & Brief Intervention
- Stress management highlighted in Women's Health Week
- ADHS integration of behavioral health with physical health; Mental Health First Aide

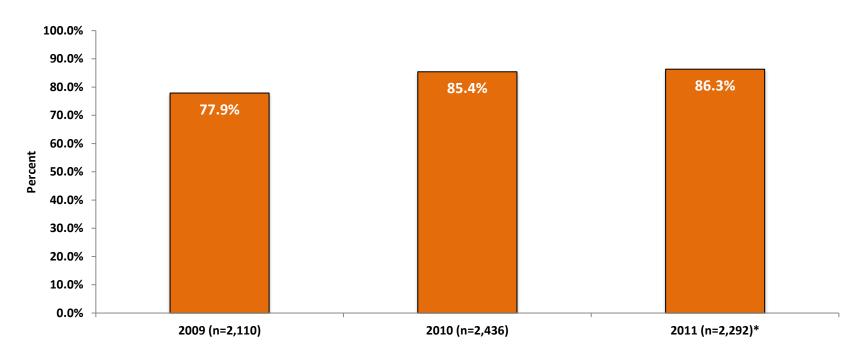
Priority 8: Reduce unmet need for Hearing Services





Hearing Screenings

State Performance Measure #8 Newborns Who Fail Initial Hearing Screening and Receive Appropriate **Follow-Up Services**



Source: Arizona Office of Newborn Screening

*Provisional











Hearing Services

- Partner with Early Hearing Detection and Intervention Program and EAR Foundation to deliver training and technical assistance to community health centers, physicians' offices and Early Head Start
- Purchase additional hearing screening equipment for loan
- Support NBS related to hearing screenings

Priority 9:

Prepare children & youth with special health care needs for transition to adulthood







Youth Transition

- Young Adults with SHCN as Advisors
- Partner with the Arizona Community of Practice on Transition as a state level partner to ensure health care is considered in transition planning
- Teen Pregnancy Prevention Curriculum
 Evaluation Workgroup develop instructor supplementary guide unique to children and youth with intellectual disabilities

Priority 10:

Promote inclusion of children with special health care needs in all aspects of life









Inclusion

Every issue changes when you include children with special health care needs:

- Arizona's childcare videos feature on the Let's
 Move Child Care webpage
- Partner with Raising Special Kids on Residency Training to reflect integration of physical and behavioral health
- Special Needs Transportation Program (purchase car seats and car beds for CSHCN)

Healthy Baby Initiative

- ADHS and March of Dimes have committee to reducing prematurity 8% by 2014
 - Preconception Health
 - Continued support of the elimination of elective inductions before 39 weeks
 - Focus on safe sleep
 - AMCHP improving birth outcomes learning collaboration





Resources

- Immunizations http://www.azdhs.gov/phs/immun/act_aipo.htm
- Teen Pregnancy http://www.azdhs.gov/phs/owch/sexcanwait/index.htm
- Preconception Health http://www.azdhs.gov/phs/owch/women/preconception.htm
- Injury Prevention http://www.azdhs.gov/phs/owch/ipcfr/index.htm
- Children's Health http://www.azdhs.gov/phs/owch/children
- Oral Health http://www.azdhs.gov/phs/owch/ooh/index.htm
- Newborn Screening http://www.azdhs.gov/lab/aznewborn/
- Safe Sleep http://www.nichd.nih.gov/sids/







For More Information

 Bureau of Women's and Children's Health <u>http://www.azdhs.gov/phs/owch/index.htm</u>

MCH Library at Georgetown University:

http://www.mchlibrary.info/index.php

http://navigator.mchtraining.net/



