Access to Health Care in Arizona

Bureau of Health Systems
Development





Bureau of Health Systems Development Mission

 To optimize the health of Arizona residents by developing and strengthening systems services to expand access to primary care and other services with emphasis on the health needs of underserved people and areas

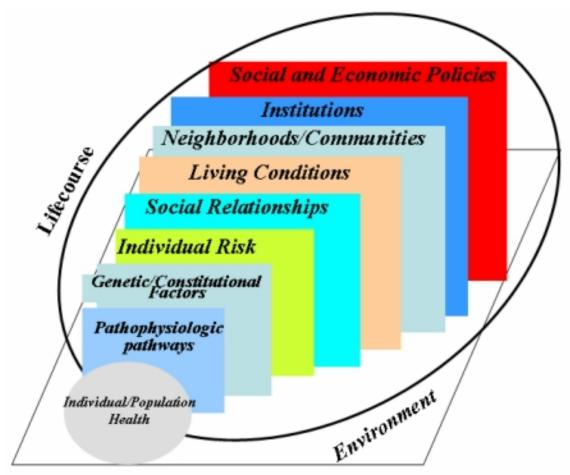


Bureau of Health Systems Development Core Functions

- Serves as the Primary Care Office for Arizona
- Develops and implements strategies for strengthening primary care and the health care delivery system
- Administers programs to increase the number of providers and improve services in underserved areas
- Identifies areas that need improved health services and assists with federal/state shortage designations
- Provides technical assistance to statewide partners



Social Determinants of Health



Source: Kaplan GA. Part III summary: What is the role of the social environment in understanding inequalities in health? In: Adler NE, Marmot M, McEwen B, Stewart J, editors. Socioeconomic Status and Health in Industrialized Nations. New York: Annals of the New York Academy of Sciences; 1999. pp. 116-119.





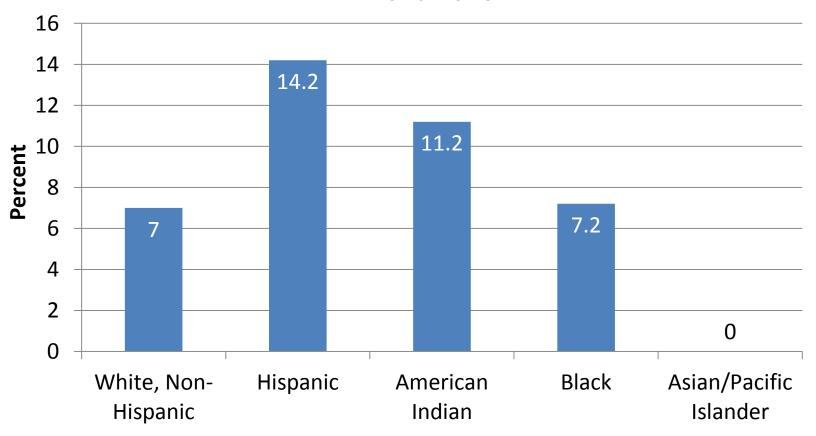


azdhs.gov



Uninsured Arizona Children

Arizona 2010*



^{*}The Healthy Development of Arizona's Youngest Children A 21st Century Profile of Opportunity and Challenge; Arizona Health Survey 2010 Survey Data for Children 0-5





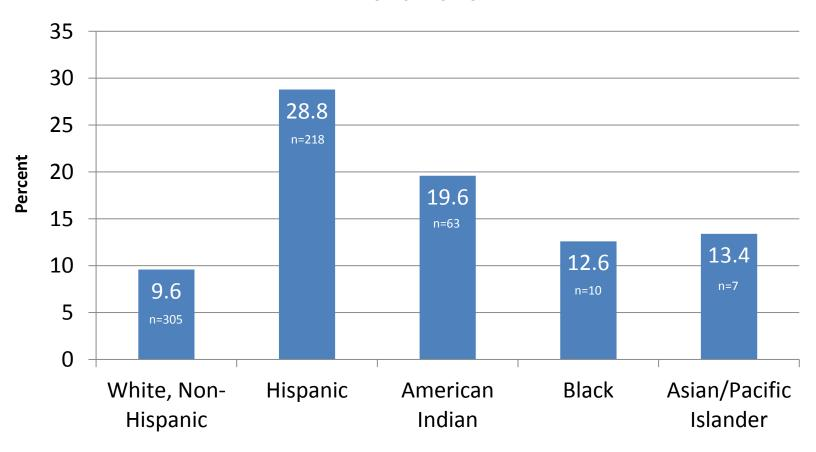






Uninsured Arizona Residents

Arizona 2010*



^{*}BRFSS 2010 Health Status and Health Risk Behaviors of Arizonans





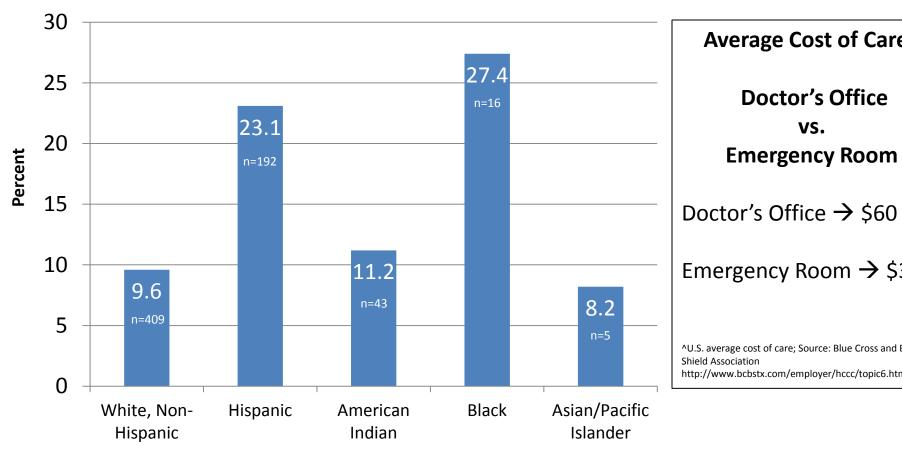






Percent Who Could Not Afford Needed Health Care

Arizona 2010*



Average Cost of Care^

Emergency Room → \$383

^U.S. average cost of care; Source: Blue Cross and Blue

http://www.bcbstx.com/employer/hccc/topic6.htm

*BRFSS 2010 Health Status and Health Risk Behaviors of Arizonans



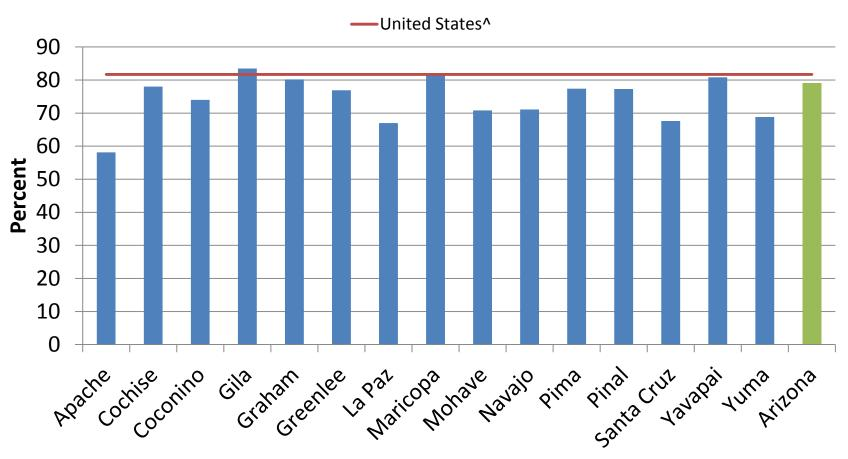






Residents with Personal Doctor

Arizona 2010*



^{*}BRFSS 2010 Health Status and Health Risk Behaviors of Arizonans

^{^2010} Centers for Disease Control & Prevention, BRFSS Web Enabled Analysis Tool, http://apps.nccd.cdc.gov/s_broker/WEATSQL.exe/weat/index.hsql





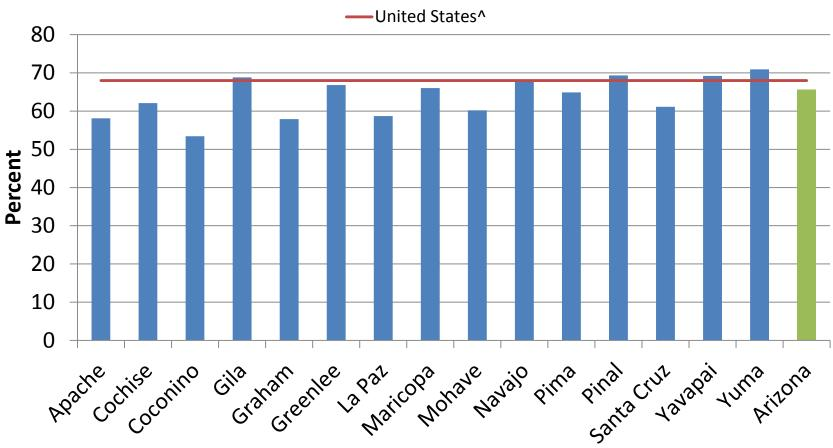






Had a Check-up in Past Year

Arizona 2010*



^{*}BRFSS 2010 Health Status and Health Risk Behaviors of Arizonans

^{^2010} Centers for Disease Control & Prevention, BRFSS Web Enabled Analysis Tool, http://apps.nccd.cdc.gov/s_broker/WEATSQL.exe/weat/index.hsql





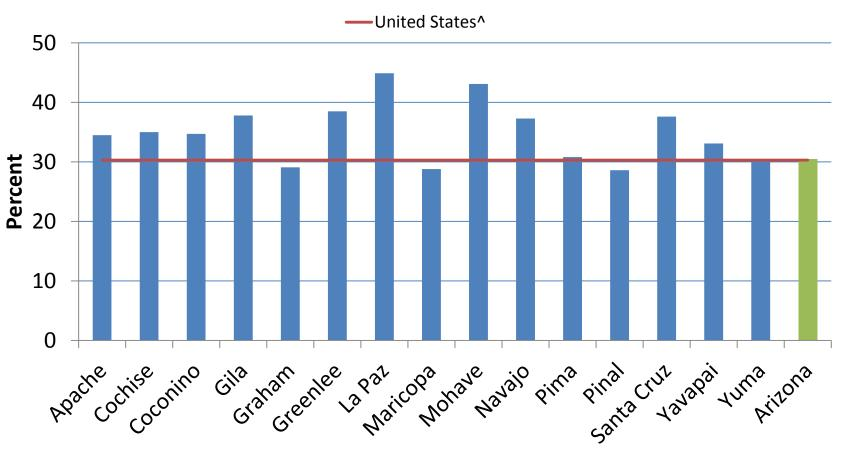






No Dental Visit in Past Year

2010*



^{*}BRFSS 2010 Health Status and Health Risk Behaviors of Arizonans

^{^2010} Centers for Disease Control & Prevention, BRFSS Web Enabled Analysis Tool, http://apps.nccd.cdc.gov/s_broker/WEATSQL.exe/weat/index.hsql



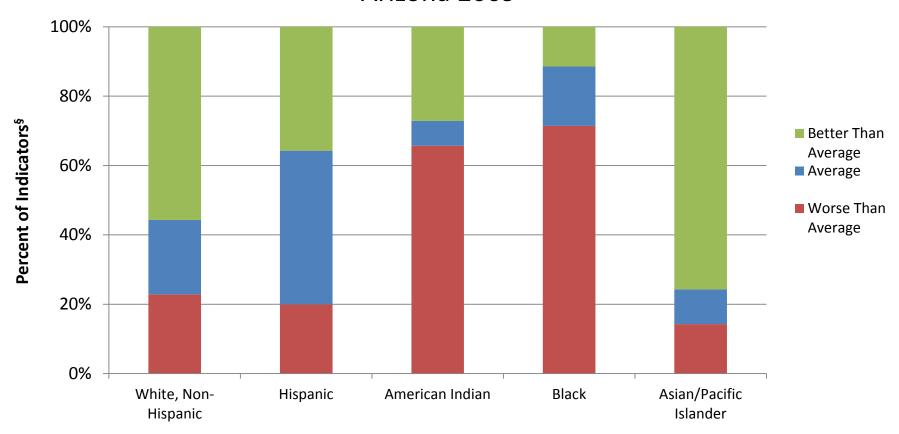






Overall Health Status §

Arizona 2009*



^{*2009} Differences in the Health Status Among Race/Ethnic Groups, Arizona Department of Health Services, Bureau of Public Health Statistics, Health Status and Vital Statistics Section

[§]Percent that each racial/ethnic group ranked better than average, average, and worse than average out of 70 total indicators





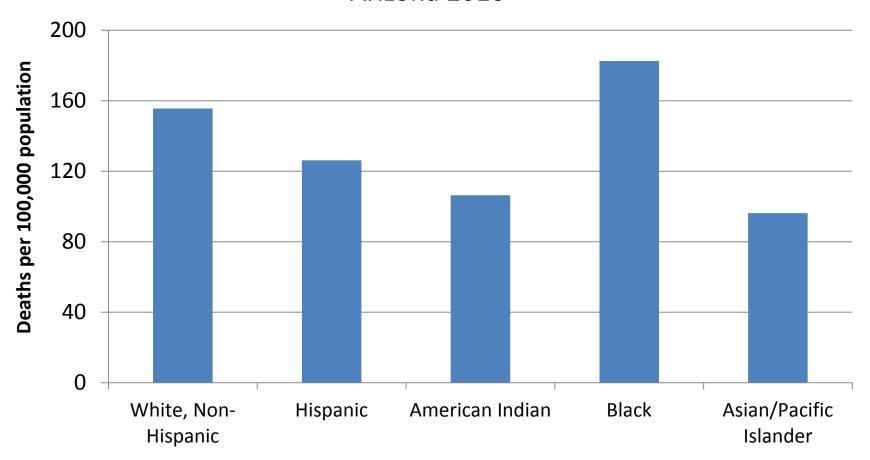


azdhs.gov



Age-Adjusted Mortality Rates For All Cancers

Arizona 2010*



*2010 Arizona Health Status and Vital Statistics Report, Arizona Department of Health Services, Bureau of Public Health Statistics, Health Status and Vital Statistics Section





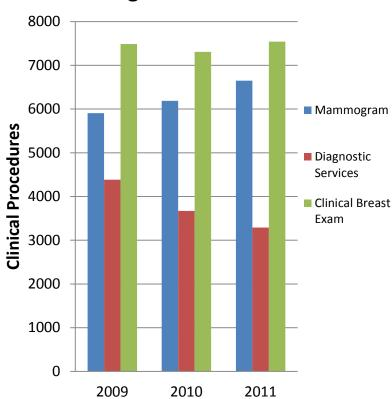






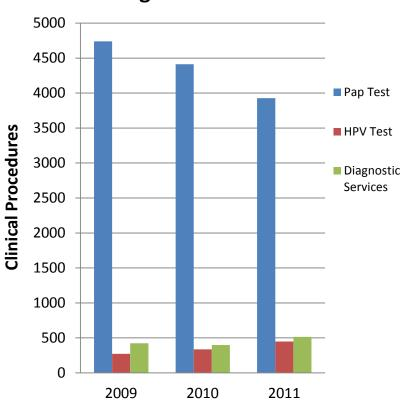
HealthCheck - Well Women*

Breast Cancer Screening & Diagnostic Services



^{*}All data provided was collected through the Well Women HealthCheck Program

Cervical Cancer Screening & Diagnostic Services







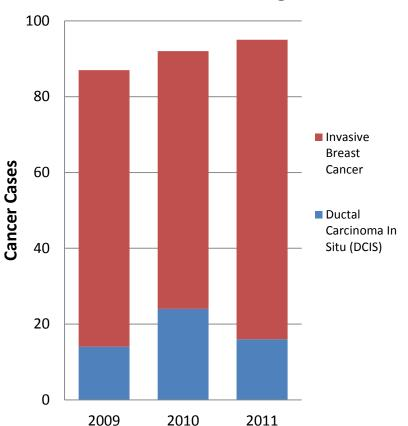




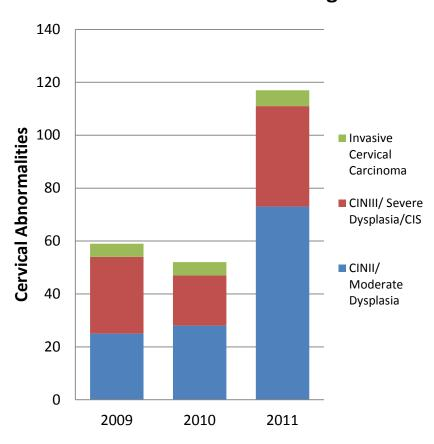


HealthCheck – Well Women*

Breast Cancer Cases Diagnosed



Cervical Abnormalities Diagnosed



^{*}All data provided was collected through the Well Women HealthCheck Program



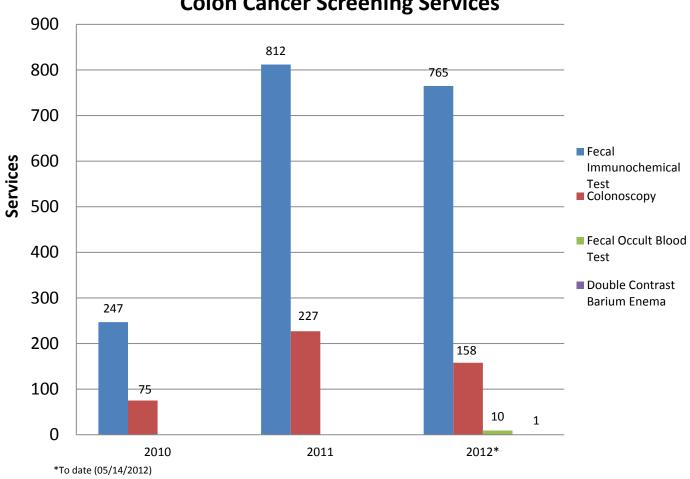


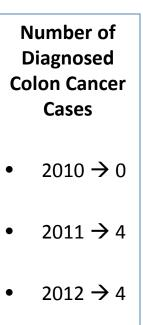




HealthCheck – Fit at 50















Strategies

Primary Care Provider Incentives

Shortage Designations

Community Development

Sliding Fee Scale Development





Workforce Programs

- Provide loan repayment and/or stipend incentives to primary clinicians working in medically underserved communities
 - Arizona Loan Repayment Programs provide incentives for primary care providers and dentists (urban and rural sites)
 - J-1 allows foreign medical graduates to remain in the U.S. for 3 years
 - National Interest Waiver Program allows certain foreign workers with advanced degrees or exceptional abilities to work in the U.S.
 - National Health Service Corps federal program that provides loan repayment and scholar funding
 - Early Childhood Incentives Program (through First Things First) –
 provides incentives for Speech/Language Pathologists, Occupational
 Therapists, Child Psychologists, and Mental Health Specialists to
 provide early childhood development services to children under 5
 years of age



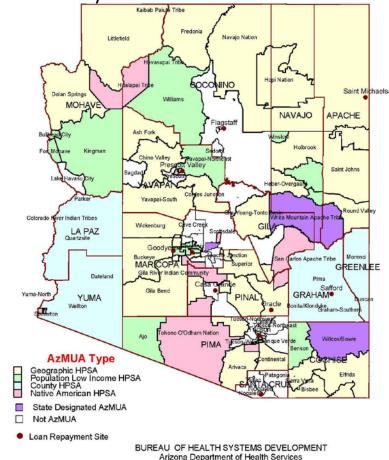


Workforce Programs

Fiscal Year 2012:

- 17 providers funded through the Arizona Loan Repayment Programs
- 30 providers for the J-1 Visa
 Waiver Program per year
- 240 providers obligated with the National Health Service Corps
- 22 providers funded through Early Childhood Incentives Program (FTF)
- 309 total obligated providers in Arizona

Arizona Loan Repayment Sites in Arizona Medically Underserved Areas – March 2012









Designations

Purpose

 Designations identify areas or populations as having a shortage or need for dental, mental, and primary health care providers/services

Current Designations

- 136 Primary Care Health
 Professional Shortage Areas
 (HPSAs)*
- 143 Dental HPSAs*
- 83 Mental Health HPSAs*
- 35 Medically Underserved Areas
- 11 Medically Underserved Populations

^{*}Includes facility designations







Metro Phoenix **Primary Care HPSA** Fort McDrowel Metro Tucson Primary Care HPSA Type Not Designated County Geographic Native American Population Low Income

Community Development

Purpose

 To improve primary health care access and reduce health disparities by identifying and assisting Arizona medically underserved communities with community development activities such as capacity building and strategic plan development

Goal

To strengthen and improve primary health care access for Arizona medically underserved communities





Sliding Fee Scale (SFS) Development*

Discounted/sliding fee schedules are a means of addressing the need for equitable charges for services rendered to uninsured individuals.

Providers/Clinics must:

- Agree to see all patients regardless of ability to pay
- Have a policy of non-discrimination in the provision of health care services
- Match current Federal Poverty Level (FPL) guidelines
- Offer discounted services up to 200% FPL
- Charge patients below poverty a nominal fee or not charge them at all
- Post signage to notify patients of available SFS resource







^{*}Sliding Fee Scale requirements apply to all providers rendering services at site regardless of participation in Arizona Loan Repayment Program

Thank You!

To find out more about how you can help improve access to care in Arizona, please visit:

http://www.azdhs.gov/hsd/index.htm

Patricia Tarango

Patricia.Tarango@azdhs.gov

Or

602-542-1436

